

SOCIAL SCIENCES

Class Book



SOCIAL SCIENCES 1

	Contents
1 My school	Places and people in my schoolSchool subjects and objectsWhat I do at school
2 My family	Different familiesThings I do with my familyHomes and places we live
3 My city	Places and jobsRoad safetyTransport
4 Water and air	Properties and states of waterThe atmosphere and weatherTaking care of water and the air
5 Our world	Continents and oceansLandscapesNatural and man-made elements
6 Time	Our past, present and futureThe calendarMonuments and museums
Think about Andalusia	The weather where I live



Project time!	Let's revise!	Study skills!
Label the places in your school!	Revision of unit 1	Concept map of unit 1Picture dictionary of unit 1
Make a family tree!	Revision of unit 2	Concept map of unit 2Picture dictionary of unit 2
Make job dolls!	Revision of unit 3	Concept map of unit 3Picture dictionary of unit 3
Let's make a storm!	Revision of unit 4	Concept map of unit 4Picture dictionary of unit 4
Let's look at rocks!	Revision of unit 5	Concept map of unit 5Picture dictionary of unit 5
Class calendar!	Revision of unit 6	Concept map of unit 6Picture dictionary of unit 6



My school

Objectives

In this unit you will learn about...









Project time!

Label the places in your school.



- **Look and listen.**
- Find and number. Then trace.













3. Find, circle and name the places.













Places and people in my school

1. Read and match.



classroom















library



playground



dining room



toilets

gym

- 2. Do! Mime the places in your school with a partner.
- 3. 13 Listen and sing the song.

4. Listen, repeat and say the number.







cook



caretaker


5. Match the three columns.




















There are different places and people in my school.

Project time!



THINK

Tick the places in your school.



library



gym



dining room



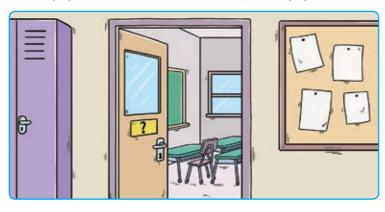
playground



toilets



classroom



Circle the correct label for this door.

Library

Classroom

Dining room

Toilets

DO

MATERIALS

- card
- coloured pencils

- sticky tape
- camera





1. Make labels for places in your school.



2. Label the places in your school.



3. Take photos.



4. Make a wall display with the photos.

LEARN

Colour the places in your school.

dining room classroom library

Sym

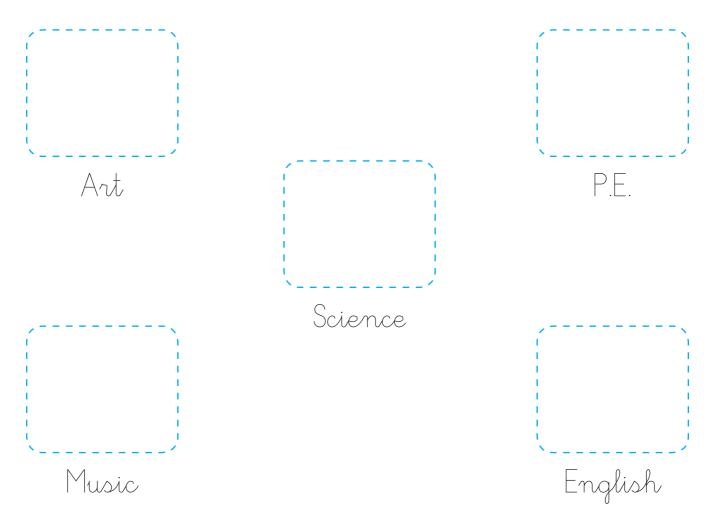
playground

toilets

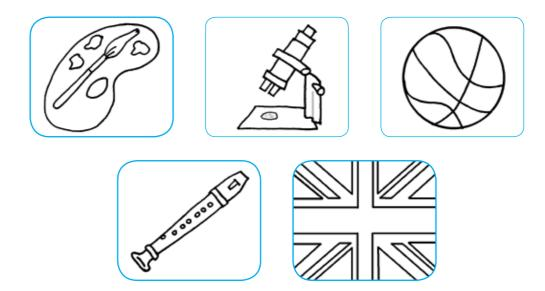


School subjects and objects

1. Read and stick. Circle the subjects you like.



2. Say and colour the things you learn at school.



3. Listen. Then point and say.



- 4. 6 J Listen and say the chant.
- 5. Do! Find these objects!

I learn Art, P.E., Science, Music and English.
I have lots of things in my pencil case.

What I do at school

1. Trace and say.







). Vioten



d/1a/w



read



write



sing

- 2. Think, pair, share! What do you like to do at school? Tell a classmate.
- 3. Do! O Do these actions. Look! Listen! Draw! Read! Sing!

4. Colour O or .

















5. 67 E Listen and read the story.

I look, listen, draw, read, write and sing at school. I should be good at school.

Let's revise!

1. Match.

























2. Look and trace.












3. Look and number.



listen ()

draw

write (



teacherclassnoon teachers.

roomcaretellerrayground





5. Read and match.

My classroom is a place in my school.



I should be good at school.







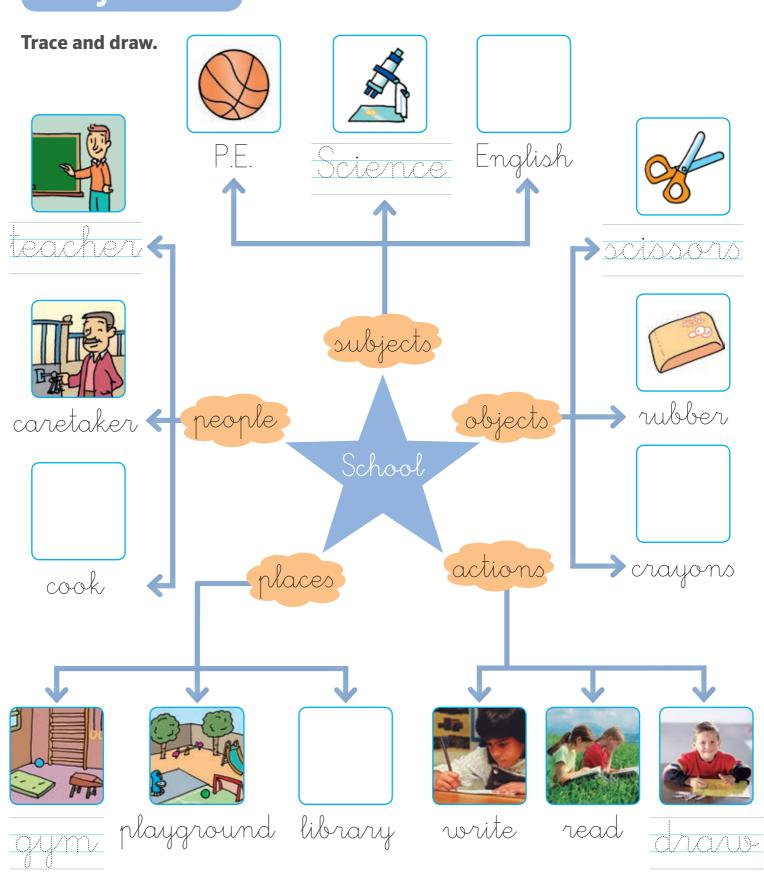
My work in this unit is...







Study skills!



PICTURE DICTIONARY



art



classroom



dining room



glue



listen



look



music



pencil



pencil sharpener



scissors



gnic



toilets




The weather where I live



Think!

1. Tick the weather in Andalucía.



2. Say with a partner.

I think the weather in Andalucía can be...

3. Write.

The weather in Andalucía can be

There can be different types of weather in Andalucía.

Make predictions!

1. Match.



winter





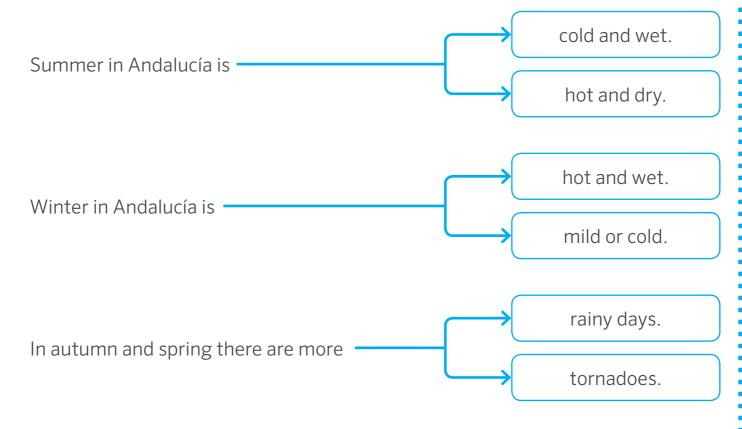


summer

spring



2. Read and colour the correct option.



3. Share your predictions.

Find out!

1. Read and complete.

windy July hot rainy August dry snowy



I live in a cave in Granada. The weather is

in summer and it can
be in winter. It's great!





I live in a house in Sevilla. I live in the country. The weather is usually sunny, but it can be _____ in autumn and spring.





I live in a house in Córdoba with my mum and my brother. The temperature can be 40 °C in _____ and





I live in an apartment in Almería. The weather is _____ and ____. I can swim in the sea!



2. Act out in groups. Then talk about where you live.

Where does your uncle live?

He lives in a cave in Granada.

What's the weather like in Granada?

It's hot in summer and snowy in winter.

3. Draw today's weather on the map.






4. Be the weather girl or boy. Present the weather to your classmates!

Collaborate

1 Complete your fact cards using the key. Colour the name of your province.

















sunny
hot
cold
mild
rainy
*** snowy
windy



MATERIALS

card

• glue

photos of Andalucía

- coloured pencils
- map of Andalucía
- scissors

STEPS

- 1. Work in groups of three or four.
- 2. Stick a map and photos of Andalucía.
- 3. Draw and write about the weather in the provinces of Andalucía.
- 4. Present your display to your classmates.



MY PROGRESS

I know about the weather in Andalucía.

EXCELLENT